RAYMOND JAMES



Jeffrey D. Saut, Chief Investment Strategist, (727) 567-2644, Jeffrey.Saut@RaymondJames.com Investment Strategy

September 11, 2017

"The Great Flood"

Noah had lived to a very great age when the flood of waters came upon the earth. And God said to Noah:

Come into the ark, you and all who are with you. Seven days from now I will cause it to rain upon the earth for forty days and forty nights. And every living thing I have made, I will destroy from off the face of the earth.

And Noah did all that the Lord had commanded him. He entered the ark with Shem and Ham and Japheth, his sons, his own wife and the wives of his sons. Birds and beasts and creeping things of every kind came to Noah and went into the ark, two by two, the male and the female, as God has commanded.

The Lord shut Noah in the ark, and the waters of the flood were upon the earth. All the fountains of the great deep were broken up and the windows of heaven opened. The rain fell upon the earth forty days and forty nights. The waters swelled and lifted the ark above the earth.

The flood spread and the waters continued to rise upon the earth, and the ark floated upon the water. . . . Every living thing that moved upon the earth died; birds, cattle, beasts, every creeping thing that creeps upon the earth, and every man. All in whose nostrils was the breadth of life, every man, every living thing, which was upon the face of the ground was destroyed. Only Noah, and those who were with him, remained alive.

... Genesis

So, I am sitting here in downtown Saint Petersburg, Florida at 7:30 a.m. Sunday morning awaiting the "great flood." It was just a few days ago the computer models had hurricane Irma heading up the east coast of Florida, but Irma changed her mind. As we said in last Friday's verbal strategy comments, "Batten down the hatches and rig for heavy weather!" As we write the storm is slated to hit Saint Petersburg early Monday morning with diminished winds of 80 – 110 MPH with subsequent power blackouts, so this may be the last missive of the week. We have done all we can do to protect ourselves and our property. The hurricane shutters have been put up on the lower level of our house (I do not climb on ladders anymore because I know too many friends that have been seriously injured from falling off of ladders, so the upper level of our house will just have to weather the storm on its own), the generator works, the bathtubs are full, the boat is tied down, and we have umbrellas.

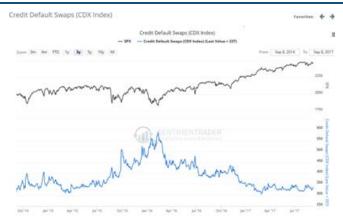
We still are of the belief that investors need to break out their collective "umbrellas" on a near-term basis, for our short-term timing model has flipped back to a bearish configuration suggesting that if there is going to be a pullback the next two weeks are the likeliest timeframe. Longer term we think such a retracement is healthy for the continuation of the secular bull market that should have years left to run. And with that we leave you with these thoughts from Mick St. Amour of the esteemed firm of Robert Thompson and Associates. To wit:

Market indicators suggest some short-term hesitation or lack of risk appetite with equities, but any pause or short-term pullback that could develop in the coming weeks most likely confined to the 2300-2400 zone for the S&P 500 before we begin a year-end rally.



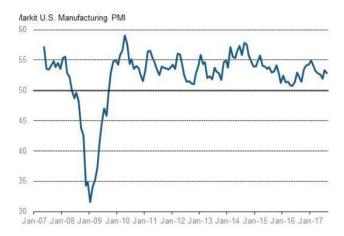
Risk appetite for equities typically follows credit markets. Lately credit markets show some hesitation when we look at high yield debt and demand for credit default swaps. Strong risk appetite for equities typically occurs when demand for CDX is trending lower but as you will see below CDX is no longer trending lower and perhaps beginning to trend higher.





But PMIs above 50 and strength in industrial metals suggest an economy that remains in expansion and potential for upside surprises for earnings per share so [the author believes] any short-term equity market weakness should be bought.

IHS Markit U.S. Manufacturing PMI (s. adjusted)



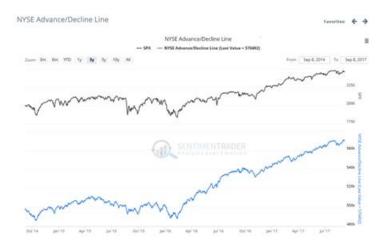
Source: IHS Markit.



A weaker dollar is a tailwind for earnings.



Stock market breadth when we look at the NYSE Advance/Decline Line suggest more shallow pullbacks for equities. In fact the Advance/Decline line (blue line) is starting to outperform the S&P 500 (black line) suggesting strength beneath the surface.



BOTTOM LINE: Credit market indicators suggest some short-term hesitation with equities. But PMIs and strength in industrial metals along with a weaker dollar suggest potential upside surprises for earnings the rest of the year. Stock market breadth indicates strength beneath the surface and [the author believes] whatever short-term weakness we could see in the coming weeks should be bought. [The author believes] odds are pullbacks likely to be shallow for equities and expect a year-end rally most likely to start around the beginning of the 4th quarter as it usually does.

Preferred sectors right now are healthcare (where we are most overweight in our models), technology, basic materials, industrials, home construction, and utilities. In the short term we may be looking to flip our exposure in financials to utilities. Utilities and other interest sensitive groups seem to be rallying on the assumption that higher rates are less of a concern right now given diminished prospects for fiscal stimulus before the end of the year and expectations that additional Fed hikes most likely pushed into 2018.

We concur with the wisdom offered above. Otherwise, outside of any short-term pause and or pullback we might see for equities in the coming weeks the main and bigger move for global equities remains higher so stay bullish!

The call for this week: If there is going to be a short-term pullback the next two weeks are the likeliest timeframe.

Important Investor Disclosures

Raymond James & Associates (RJA) is a FINRA member firm and is responsible for the preparation and distribution of research created in the United States. Raymond James & Associates is located at The Raymond James Financial Center, 880 Carillon Parkway, St. Petersburg, FL 33716, (727) 567-1000. Non-U.S. affiliates, which are not FINRA member firms, include the following entities that are responsible for the creation and distribution of research in their respective areas: in Canada, Raymond James Ltd. (RJL), Suite 2100, 925 West Georgia Street, Vancouver, BC V6C 3L2, (604) 659-8200; in Europe, Raymond James Euro Equities SAS (also trading as Raymond James International), 40, rue La Boetie, 75008, Paris, France, +33 1 45 64 0500, and Raymond James Financial International Ltd., Broadwalk House, 5 Appold Street, London, England EC2A 2AG, +44 203 798 5600.

This document is not directed to, or intended for distribution to or use by, any person or entity that is a citizen or resident of or located in any locality, state, country, or other jurisdiction where such distribution, publication, availability or use would be contrary to law or regulation. The securities discussed in this document may not be eligible for sale in some jurisdictions. This research is not an offer to sell or the solicitation of an offer to buy any security in any jurisdiction where such an offer or solicitation would be illegal. It does not constitute a personal recommendation or take into account the particular investment objectives, financial situations, or needs of individual clients. Past performance is not a guide to future performance, future returns are not guaranteed, and a loss of original capital may occur. Investors should consider this report as only a single factor in making their investment decision.

For clients in the United States: Any foreign securities discussed in this report are generally not eligible for sale in the U.S. unless they are listed on a U.S. exchange. This report is being provided to you for informational purposes only and does not represent a solicitation for the purchase or sale of a security in any state where such a solicitation would be illegal. Investing in securities of issuers organized outside of the U.S., including ADRs, may entail certain risks. The securities of non-U.S. issuers may not be registered with, nor be subject to the reporting requirements of, the U.S. Securities and Exchange Commission. There may be limited information available on such securities. Investors who have received this report may be prohibited in certain states or other jurisdictions from purchasing the securities mentioned in this report. Please ask your Financial Advisor for additional details and to determine if a particular security is eligible for purchase in your state.

The information provided is as of the date above and subject to change, and it should not be deemed a recommendation to buy or sell any security. Certain information has been obtained from third-party sources we consider reliable, but we do not guarantee that such information is accurate or complete. Persons within the Raymond James family of companies may have information that is not available to the contributors of the information contained in this publication. Raymond James, including affiliates and employees, may execute transactions in the securities listed in this publication that may not be consistent with the ratings appearing in this publication.

Raymond James ("RJ") research reports are disseminated and available to RJ's retail and institutional clients simultaneously via electronic publication to RJ's internal proprietary websites (RJ Investor Access & RJ Capital Markets). Not all research reports are directly distributed to clients or third-party aggregators. Certain research reports may only be disseminated on RJ's internal proprietary websites; however such research reports will not contain estimates or changes to earnings forecasts, target price, valuation, or investment or suitability rating. Individual Research Analysts may also opt to circulate published research to one or more clients electronically. This electronic communication distribution is discretionary and is done only after the research has been publically disseminated via RJ's internal proprietary websites. The level and types of communications provided by Research Analysts to clients may vary depending on various factors including, but not limited to, the client's individual preference as to the frequency and manner of receiving communications from Research Analysts. For research reports, models, or other data available on a particular security, please contact your RJ Sales Representative or visit RJ Investor Access or RJ Capital Markets.

Additional information is available on request.

Simple Moving Average (SMA) - A simple, or arithmetic, moving average is calculated by adding the closing price of the security for a number of time periods and then dividing this total by the number of time periods.

Exponential Moving Average (EMA) - A type of moving average that is similar to a simple moving average, except that more weight is given to the latest data.

Relative Strength Index (RSI) - The Relative Strength Index is a technical momentum indicator that compares the magnitude of recent gains to recent losses in an attempt to determine overbought and oversold conditions of an asset.

International securities involve additional risks such as currency fluctuations, differing financial accounting standards, and possible political and economic instability. These risks are greater in emerging markets.

Small-cap stocks generally involve greater risks. Dividends are not guaranteed and will fluctuate. Past performance may not be indicative of future results.

Investors should consider the investment objectives, risks, and charges and expenses of mutual funds and exchange-traded funds carefully before investing. The prospectus contains this and other information about mutual funds and exchange —traded funds. The prospectus is available from your financial advisor and should be read carefully before investing.

Not approved for rollover solicitations.

For clients in the United Kingdom:

For clients of Raymond James Financial International Limited (RJFI): This document and any investment to which this document relates is intended for the sole use of the persons to whom it is addressed, being persons who are Eligible Counterparties or Professional Clients as described in the FCA rules or persons described in Articles 19(5) (Investment professionals) or 49(2) (High net worth companies, unincorporated associations etc) of the Financial Services and Markets Act 2000 (Financial Promotion) Order 2005 (as amended) or any other person to whom this promotion may lawfully be directed. It is not intended to be distributed or passed on, directly or indirectly, to any other class of persons and may not be relied upon by such persons and is therefore not intended for private individuals or those who would be classified as Retail Clients.

For clients of Raymond James Investment Services, Ltd.: This report is for the use of professional investment advisers and managers and is not intended for use by clients.

For purposes of the Financial Conduct Authority requirements, this research report is classified as independent with respect to conflict of interest management. RJFI, and Raymond James Investment Services, Ltd. are authorised and regulated by the Financial Conduct Authority in the United Kingdom.

For clients in France:

This document and any investment to which this document relates is intended for the sole use of the persons to whom it is addressed, being persons who are Eligible Counterparties or Professional Clients as described in "Code Monétaire et Financier" and Règlement Général de l'Autorité des Marchés Financiers. It is not intended to be distributed or passed on, directly or indirectly, to any other class of persons and may not be relied upon by such persons and is therefore not intended for private individuals or those who would be classified as Retail Clients.

For clients of Raymond James Euro Equities: Raymond James Euro Equities is authorised and regulated by the Autorité de Contrôle Prudentiel et de Résolution and the Autorité des Marchés Financiers.

For institutional clients in the European Economic Area (EEA) outside of the United Kingdom:

This document (and any attachments or exhibits hereto) is intended only for EEA institutional clients or others to whom it may lawfully be submitted.

For Canadian clients:

This report is not prepared subject to Canadian disclosure requirements, unless a Canadian analyst has contributed to the content of the report. In the case where there is Canadian analyst contribution, the report meets all applicable IIROC disclosure requirements.

Proprietary Rights Notice: By accepting a copy of this report, you acknowledge and agree as follows:

This report is provided to clients of Raymond James only for your personal, noncommercial use. Except as expressly authorized by Raymond James, you may not copy, reproduce, transmit, sell, display, distribute, publish, broadcast, circulate, modify, disseminate or commercially exploit the information contained in this report, in printed, electronic or any other form, in any manner, without the prior express written consent of Raymond James. You also agree not to use the information provided in this report for any unlawful purpose.

This report and its contents are the property of Raymond James and are protected by applicable copyright, trade secret or other intellectual property laws (of the United States and other countries). United States law, 17 U.S.C. Sec.501 et seq, provides for civil and criminal penalties for copyright infringement. No copyright claimed in incorporated U.S. government works.